







Product code detail - RCBO model CDB6LESi							
CD B6 LE Si							
Additional code: None indicates ordinary type with G indicates overvoltage type Derived code name Electronic laekage circuit breaker Product design serial number Enterprise sepcific code (Delixi)				e er			
Product name	Breaking capacity	Incoming line method	Number of poles	Trip type	Rated current	Residual current	Other functions
CDB6LESi			1	С	6		
↓ ∀	¥	¥	¥	 Y	l V	¥	¥
CDB6LESi	Default:6kA H:10kA	Default:Top line	1 : 1P+N 2 : 2P 3 : 3P 4 : 4P 6 : 3P+N	B:B type C:C type D:D type	6 : 6A 10 : 10A 16 : 16A 20 : 20A 25 : 25A 32 : 32A	Default : 30mA R10:10mA R50 : 50mA R75 : 75mA R100 : 100mA R300 : 300mA	Default : AC leakage protection, No overvoltage protection A : A Type leakage protection, no overvoltage protection G :
CDB6LESi		X:Lower incoming line	1:1P+N 2:2P		40 : 40A 50 : 50A 63 : 63A		AC Leakage protection, overvoltage protection S: Delay

Comply with standard

때 🤇 🕻 🛕 RoHS

GB/T 16917.1 IEC61009-1

Comply with certification

Note : CE certification is only for 2P, 3P, 4P

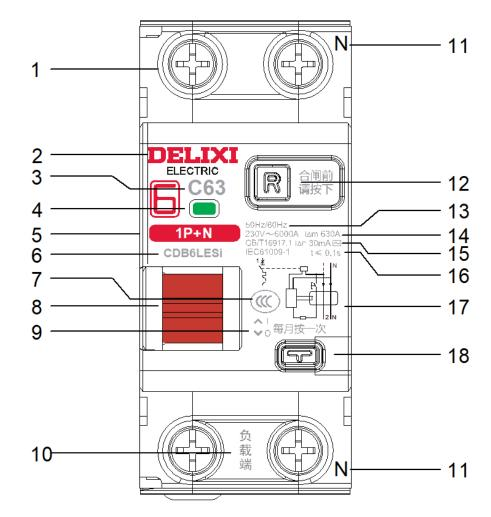
01



FUNCTION and FEATURES

CDB6LESi Small leakage protection circuit breaker

Panel introduction



illustrate:

- 1. Incoming line terminal
- 2. Company trademark
- 3. Trip curve and rated current (see Table 1)
- 4. Closing and opening indicator window
- 5. Product specifications Rated voltage (see Table 1)
- 6. Product model (overvoltage model is CDB6LESi G)
- 7. Certification mark reference standard
- 8. Opening and closing handle
- 9. Opening and closing logo
- 10. Load end logo, outlet terminal
- 11. N pole logo
- 12. Reset button
- 13. Rated frequency
- 14. Rated voltage, breaking capacity (see Table 1), rated residual making and breaking capacity
- 15. Comply with standards, rated residual action Current
- 16. Rated action time,
 - (overvoltage protection parameter is Uvo= (280±5%)V)
- 17. Wiring diagram
- 18. Test button



FUNCTION and FEATURES

CDB6LESi Small leakage protection circuit breaker

The protection characteristic curve

Figure 1 Type B thermal/electromagnetic tripping characteristic curve

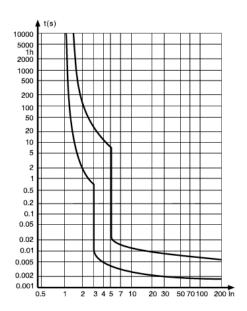


Figure 2 Type C thermal/electromagnetic tripping characteristic curve

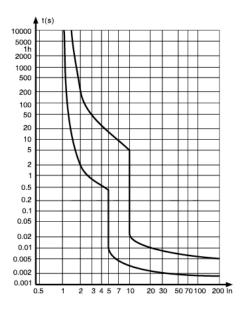
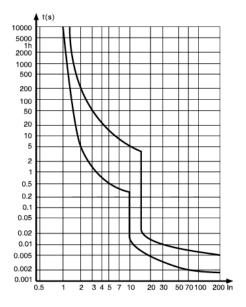


Figure 3 Type D thermal/electromagnetic tripping characteristic curve







CDB6LESi Small Leakage Protection Circuit Breaker

CDB6LESi Small leakage protection circuit breaker has the following functions

- Overload protection
- Leakage protection function
- Overvoltage protection (only for overvoltage models) •
- Isolation function



Main Features					
Rated working voltage (V)	1P+N,2P:230 AC				
	3P,3P+N,4P:400 AC				
Rated current (A)	General type ÷ 6~63				
	S type (Delay type):32~63				
Rated frequency (Hz)	50/60				
Number of poles	1P+N,2P,3P,3P+N,4P				
Breaking capacity (kA)	6, 10				
Rated residual operating current (mA)	General type:10(1P+N、2P),30,50,75,100,300				
	S type(delay type):50,75,100,300				
Leakage protection type	A, AC type				
Overvolatge protection function (V)	(280 \pm 14) VAC (only applicable to 1P+N, 2P)				

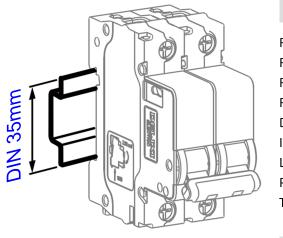


Comply with standard Comply with certification GB/T 16917.1 IEC61009-1



Note : CE certification is only for 2P, 3P, 4P





Installed on 35mm standard rail

Electrical characteristics

Rated insulation voltage Ui (V)
Rated operating voltage Ue (V)
Rated short circuit capacity Icn (kA)
Rated impulse withstand voltage Uimp
Dielectric test voltage
Isolation function
Leakage protection type
Pollution level
Trip form Thermal magnetic

500 1P+N,2P: 230 AC 3P,3P+N,4P: 400 AC 6, 10 4 2kV (50/60Hz,1 minute) Available (1P+N, 3P+N Not available) A, AC type 2 Tripping

Thermal magnetic tripping characteristic
$T_{\rm VDO} P_{\rm OUP(O)}(2 n_{\rm C} 5 n)$

Type B curve (3ln~5ln) C-shaped curve (5ln~10ln) D-shaped curve (10ln~14ln) Electrical and mechanical accessories

Mechanical properties

Machanical life(times) Electrical life (times)

Protection level

Trip indication

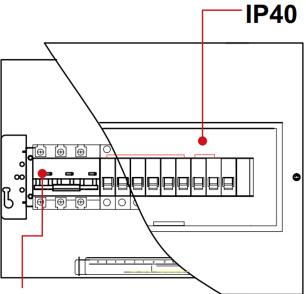
Handle

::	

* Trip indication CDB6LESi	
There is a residual current action trip ir	ndication
on the CDB6LESi. The reset button pop	os up,
which is a leakage trip.	
* Red	
* 20000	

* 10000

Installed in distribution box: IP40 Direct installation: IP20

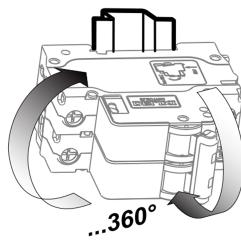


IP20



Heat and moisture resistance (IEC 60068-2)

	Mechanical shock resistance	30g, 3 impacts, duration 11ms (where there is no significant vibration or impact) Where there is no significant vibration and shock			
	Vibration resistance (IEC/EN 60068-2-6)				
	Heat and moisture resistance (IEC 60068-2) Damp heat (°C/RH)	Category 2 , 28 cycles * When the temperature 55°C, the relative humidity is 90% ~ 96% * When the temperature 25°C , the relative humidity is 95% ~ 100%			
	Reference ambient temperature Operating environment temperature	30°C -35°C ~ +70°C			
	(daily everage temperature +35°C) Storage temperature	-40°C ~ +85°C			
	Installation featires				
	Terminal form	U Terminal			
	Maximum wiring capacity (A)	25mm ²			
	Maximum ultimate torque (A)	2.5 N.m			
	ТооІ	Phillips screwdriver or slotted screwdriver			
	Install	Mounts on standard DIN rail (35mm)			
	Incoming line method	Upline (all pole numbers)			
		Lower incoming cable			
		(only 1P+N/2P specification products)			



Flexible installation direction

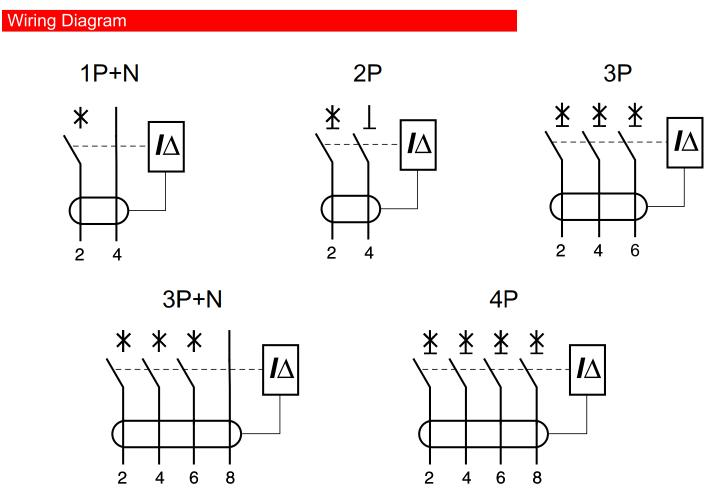


Selection Selections rules and installation

CDB6LESi - Small leakage protection circuit breaker							
Product name	Breaking capacity	Incoming line method	Number of poles	Trip type	Rated current	Residual current	Other functions
CDB6LESi			1	С	6		
¥	¥	¥	↓ ¥	V V	¥	¥	Y
CDB6LESi	Default:6kA H:10kA	Default:Top line	1 : 1P+N 2 : 2P 3 : 3P 4 : 4P 6 : 3P+N	B:B type C:C type D:D type	6 : 6A 10 : 10A 16 : 16A 20 : 20A 25 : 25A 32 : 32A	Default : 30mA R10:10mA R50 : 50mA R75 : 75mA R100 : 100mA R300 : 300mA	Default : AC leakage protection, No overvoltage protection A : A Type leakage protection, no overvoltage protection : AC Leakage protection,
CDB6LESi		X:Lower incoming line	1:1P+N 2:2P		40 : 40A 50 : 50A 63 : 63A	G	overvoltage protection S : Delay

Note:

The above are non-RoHS material option rules; if you need to comply with RoHS products, just change the model to CDB6LESi

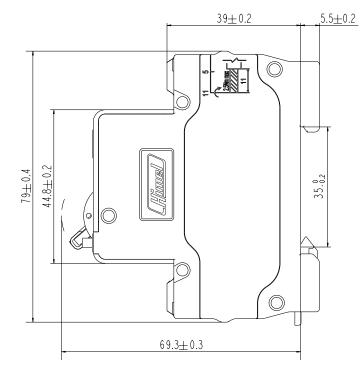


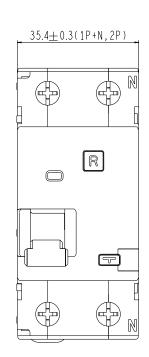


Dimension

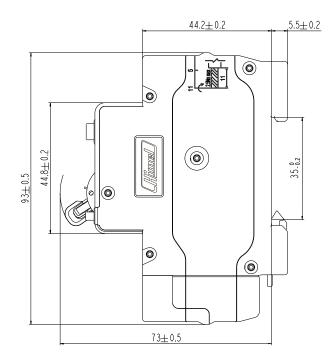
Shape and installation dimensions (mm)

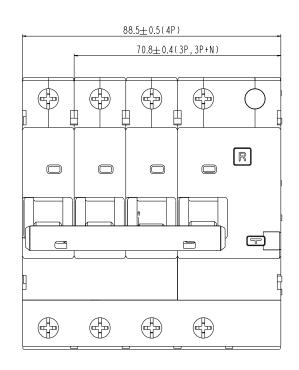
1P + N / 2P





3P/3P + N/4P











浙江省乐清市柳市镇德力西高科技工业园区邮编: 325604 电话:(86-577)61778888 传真:(86-577)61778000